

## **Cambridge International Examinations**

Cambridge International General Certificate of Secondary Education

CANDIDATE NAME			
CENTRE NUMBER		CANDIDATE NUMBER	
MATHEMATICS	 S		0580/41

Paper 4 (Extended) October/November 2015

2 hours 30 minutes

Candidates answer on the Question Paper.

Additional Materials: Electronic calculator Geometrical instruments

Tracing paper (optional)

## **READ THESE INSTRUCTIONS FIRST**

Write your Centre number, candidate number and name on all the work you hand in.

Write in dark blue or black pen.

You may use an HB pencil for any diagrams or graphs.

Do not use staples, paper clips, glue or correction fluid.

DO NOT WRITE IN ANY BARCODES.

Answer all questions.

If working is needed for any question it must be shown below that question.

Electronic calculators should be used.

If the degree of accuracy is not specified in the question, and if the answer is not exact, give the answer to three significant figures. Give answers in degrees to one decimal place.

For  $\pi$ , use either your calculator value or 3.142.

At the end of the examination, fasten all your work securely together.

The number of marks is given in brackets [ ] at the end of each question or part question.

The total of the marks for this paper is 130.

The syllabus is approved for use in England, Wales and Northern Ireland as a Cambridge International Level 1/Level 2 Certificate.



1	(a)	Luc is painting the doors in his house. He uses $\frac{3}{4}$ of a tin of paint for each door.		
		Work out the least number of tins of paint Luc needs to p	paint 7 doors.	
			Answer(a)	[3]
	(b)	Jan buys tins of paint for \$17.16 each. He sells the paint at a profit of 25%.		
		For how much does Jan sell each tin of paint?		
		A	nswer(b) \$	[2]
	(c)	The cost of \$17.16 for each tin of paint is 4% more than	the cost in the previous year.	
		Work out the cost of each tin of paint in the previous year	r.	
		A	nswer(c) \$	[3]
	(d)	In America a tin of paint costs \$17.16. In Italy the same tin of paint costs $\in 13.32$ . The exchange rate is $\$1 = \notin 0.72$ .		
		Calculate, in dollars, the difference in the cost of the tin of	of paint.	
		A	nswer(d) \$	[2]

(e)		nt is sold in cylindrical tins of height 11 cm. h tin holds 750 ml of paint.
	(i)	Write 750 ml in cm <sup>3</sup> .
		Answer(e)(i) cm <sup>3</sup> [1]
	(ii)	Calculate the radius of the tin. Give your answer correct to 1 decimal place.
		Answer(e)(ii) cm [3]
	(iii)	A mathematically similar tin has a height of 22 cm.
		How many <b>litres</b> of paint does this tin hold?
		Answer(e)(iii) litres [2]
<b>(f)</b>	The	e mass of a tin of paint is 890 grams, correct to the nearest 10 grams.
	Wo	rk out the upper bound of the total mass of 10 tins of paint.
		Answer(f) g [1]
(g)	The	probability that a tin of paint is dented is 0.07.
	Out	of 3000 tins of paint, how many would you expect to be dented?
		( ) [ [ ]
		$Answer(g) \qquad [2]$
(h)	Tin	s of paint are filled at the rate of 2 m <sup>3</sup> per minute.
	Hov	w many 750 ml tins of paint can be filled in 1 hour?

Answer(h) ..... [3]

2 (a) Calculate	$2^{0.7}$ .
-----------------	-------------

Answer(a)	[1]

**(b)** Find the value of x in each of the following.

(i) 
$$2^x = 128$$

Answer(b)(i) 
$$x =$$
 [1]

(ii) 
$$2^x \times 2^9 = 2^{13}$$

$$Answer(b)(ii) x = \dots [1]$$

(iii) 
$$2^9 \div 2^x = 4$$

$$Answer(b)(iii) x = \dots [1]$$

(iv) 
$$2^x = \sqrt[3]{2}$$

$$Answer(b)(iv) x = \dots [1]$$

(c) (i) Complete this table of values for  $y = 2^x$ .

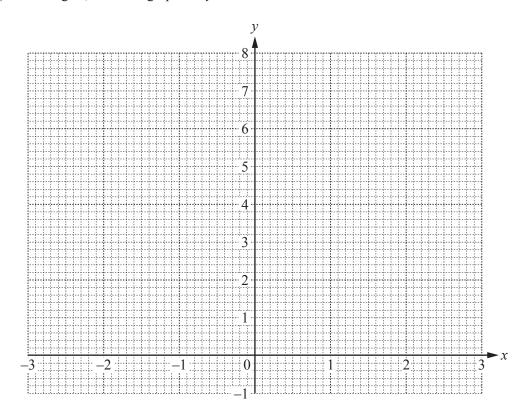
x	-3	-2	-1	0	1	2	3
у	0.125		0.5		2	4	8

[2]

© UCLES 2015 0.

[4]

(ii) On the grid, draw the graph of  $y = 2^x$  for  $-3 \le x \le 3$ .



(iii) Use your graph to solve  $2^x = 5$ .

$$Answer(c)(iii) x = .... [1]$$

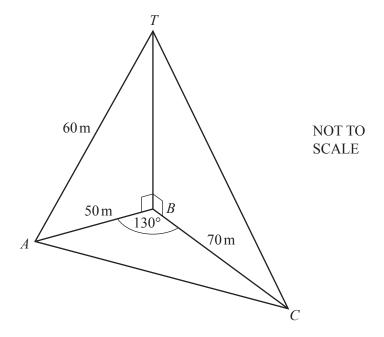
(iv) Find the equation of the line joining the points (1, 2) and (3, 8).

(v) By drawing a suitable line on your graph, solve  $2^x - 2 - x = 0$ .

Answer(c)(v) 
$$x = ....$$
 or  $x = ....$  [2]

6

3 (a)



A, B and C are points on horizontal ground. BT is a vertical pole.  $AT = 60 \,\text{m}$ ,  $AB = 50 \,\text{m}$ ,  $BC = 70 \,\text{m}$  and angle  $ABC = 130 \,^{\circ}$ .

(i) Calculate the angle of elevation of T from C.

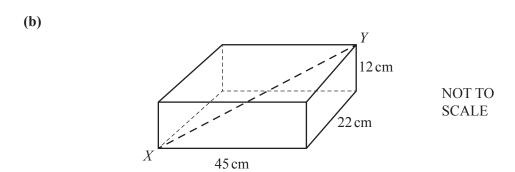
Answer(a)(i) ...... [5]

(ii) Calculate the length AC.

Answer(a)(ii)  $AC = \dots m$  [4]

(iii) Calculate the area of triangle ABC.

Answer(a)(iii) ...... m<sup>2</sup> [2]



A cuboid has length 45 cm, width 22 cm and height 12 cm.

Calculate the length of the straight line *XY*.

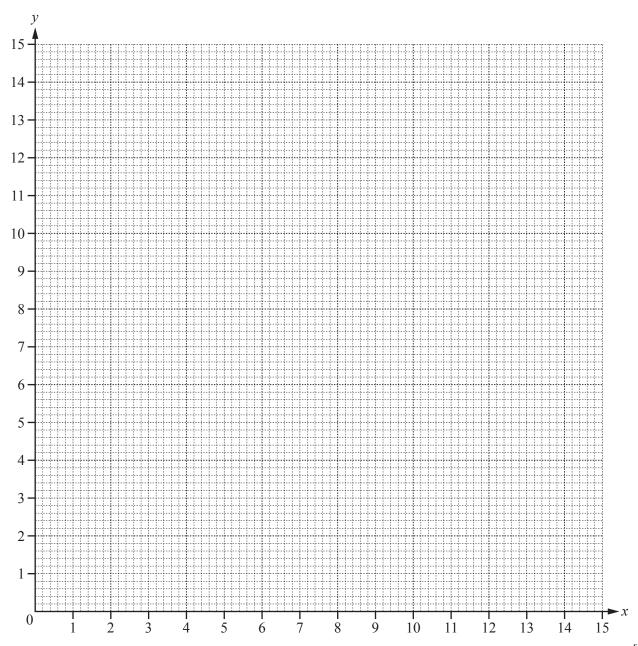
4 Ali buys *x* rose bushes and *y* lavender bushes.

## He buys:

- at least 5 rose bushes
- at most 8 lavender bushes
- at most 15 bushes in total
- more lavender bushes than rose bushes.
- (a) (i) Write down four inequalities, in terms of x and/or y, to show this information.

Answer(a)(i)	•	 ••	• •	• •			 ••	••	•••	•••	• •	• • •	••	• • •	 ••	• •	 ••	••		
		 ••			• •	• • •	 	••	• • •	•••	••		•••		 ••		 ••			
		 ••					 				••				 		 ••			
		 																	Γ	4

(ii) On the grid, show the information in **part** (a)(i) by drawing four straight lines. Label the region R where all four inequalities are true.



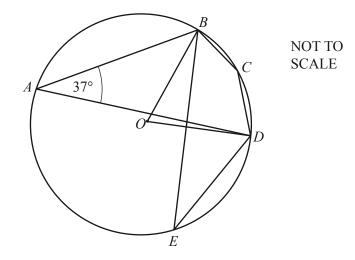
[5]

**(b)** Rose bushes cost \$6 each and lavender bushes cost \$4.50 each.

What is the greatest amount of money Ali could spend?

*Answer(b)* \$ ..... [2]

5



A, B, C, D and E are points on the circle, centre O. Angle  $BAD = 37^{\circ}$ .

Complete the following statements.

(a)	Angle <i>BED</i> =	because	
			[2]
(b)	Angle <i>BOD</i> =	because	
			[2]

- 6 120 students take a mathematics examination.
  - (a) The time taken, m minutes, for each student to answer question 1 is shown in this table.

Time ( <i>m</i> minutes)	$0 < m \le 1$	1 < m ≤ 2	2 < m ≤ 3	3 < m ≤ 4	4 < <i>m</i> ≤ 5	5 < <i>m</i> ≤ 6
Frequency	72	21	9	11	5	2

Calculate an estimate of the mean time taken.

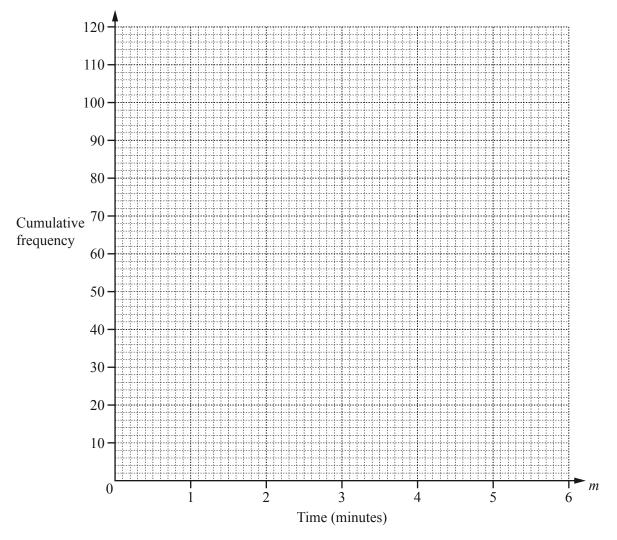
Answer(a) ..... min [4]

(b) (i) Using the table in part (a), complete this cumulative frequency table.

Time ( <i>m</i> minutes)	<i>m</i> ≤ 1	<i>m</i> ≤ 2	<i>m</i> ≤ 3	<i>m</i> ≤ 4	<i>m</i> ≤ 5	<i>m</i> ≤ 6
Cumulative frequency	72					120

[2]

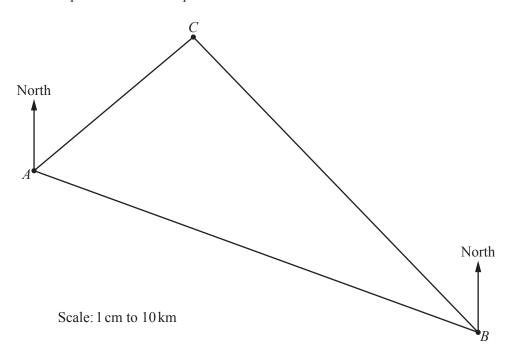
(ii) Draw a cumulative frequency diagram to show the time taken.



[3]

(iii)	Use	your	cumulative frequency	diagram to find					
	(a)	the 1	median,	A	nswer(b)(iii)(	a)	min	[1]	
	(b)	the i	inter-quartile range,						
	(c)	the 3	35th percentile.	$A_{i}$	nswer(b)(iii)(	b)	min	[2]	
				A	nswer(b)(iii)(	c)	min	[2]	
(c) A n	ew fr	requei	ncy table is made from t	the table shown	in <b>part (a)</b> .		7		
			Time ( <i>m</i> minutes)	$0 < m \le 1$	1 < <i>m</i> ≤ 3	$3 < m \le 6$			
			Frequency	72					
(i)	Con	nplete	e the table above.					[2]	
(ii)			ram was drawn and the he		t block repres	senting the tim	ne $0 < m \le 1$ was 3.6	cm.	
	Answer(c)(ii) cm and cm [3]								

7 The scale drawing shows the positions of three towns *A*, *B* and *C* on a map. The scale of the map is 1 centimetre represents 10 kilometres.



(a)	Find	the	actual	distance	AB.
-----	------	-----	--------	----------	-----

Answer(	(a)	 km	[1	1
Answer(	a)	 кm	١.	I

**(b)** Measure the bearing of A from B.

(c) Write the scale 1 cm to 10 km in the form 1 : n.

(d) A national park lies **inside** the triangle *ABC*. The four boundaries of the national park are

- equidistant from C and B
- equidistant from AC and CB
- 15 km from *CB*
- along AB.

On the scale drawing, shade the region which represents the national park.

Leave in your construction arcs.

[7]

(e) On the scale drawing, a lake inside the national park has area 0.4 cm<sup>2</sup>.

Calculate the actual area of the lake.

*Answer(e)* ...... km<sup>2</sup> [2]

**8** (a) Factorise  $x^2 - 3x - 10$ .

*Answer(a)* ..... [2]

**(b) (i)** Show that  $\frac{x+2}{x+1} + \frac{3}{x} = 3$  simplifies to  $2x^2 - 2x - 3 = 0$ .

Answer(b)(i)

[3]

(ii) Solve  $2x^2 - 2x - 3 = 0$ . Give your answers correct to 3 decimal places. Show all your working.

Answer(b)(ii) x = .... or x = .... [4]

(c) Simplify  $\frac{2x+3}{x+2} - \frac{x}{x+1}$ .

*Answer(c)* ..... [4]

									-	
Dia	agram 1	Diagram 2	•	_		D	iagran	n 3	•	•
(a) The are	eas of each of	the first three diagrams	are shov	vn in t	his ta	ble.				
		Diagram	1	2	3					
		Area (cm <sup>2</sup> )	1	4	9					
	nd the area of	Diagram 4. The first property of $n$ , the area of Diagram	n.							cr
(ii) Fi	nd, in terms o			Ansv	ver(a,	)(ii)				cr
(ii) Fi	nd, in terms o	of $n$ , the area of Diagram		Ansv	ver(a,	)(ii)				cr
(ii) Fi	nd, in terms o	of $n$ , the area of Diagram  I lines needed to draw expression.	ach of th	Ansv	wer(a)	)(ii) diagra				cr

Answer(b)(ii) ......[1]

(c)	The total number of 1 cm lines needed to draw both Diagram 1 and Diagram 2 is 17
	The <b>total</b> number of 1 cm lines needed to draw all of the first <i>n</i> diagrams is

$$\frac{2}{3}n^3 + an^2 + bn.$$

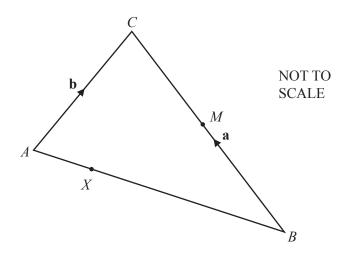
Find the value of *a* and the value of *b*. Show all your working.

*Answer(c) a* = .....

*b* = ......[6]

Question 10 is printed on the next page.

10



$$\overrightarrow{BC} = \mathbf{a}$$
 and  $\overrightarrow{AC} = \mathbf{b}$ .

(a) Find  $\overrightarrow{AB}$  in terms of a and b.

$$Answer(a) \overrightarrow{AB} = \dots [1]$$

**(b)** *M* is the midpoint of *BC*. *X* divides *AB* in the ratio 1:4.

Find  $\overrightarrow{XM}$  in terms of **a** and **b**.

Show all your working and write your answer in its simplest form.

$$Answer(b) \overrightarrow{XM} = \dots [4]$$

Permission to reproduce items where third-party owned material protected by copyright is included has been sought and cleared where possible. Every reasonable effort has been made by the publisher (UCLES) to trace copyright holders, but if any items requiring clearance have unwittingly been included, the publisher will be pleased to make amends at the earliest possible opportunity.

To avoid the issue of disclosure of answer-related information to candidates, all copyright acknowledgements are reproduced online in the Cambridge International Examinations Copyright Acknowledgements Booklet. This is produced for each series of examinations and is freely available to download at www.cie.org.uk after the live examination series.

Cambridge International Examinations is part of the Cambridge Assessment Group. Cambridge Assessment is the brand name of University of Cambridge Local Examinations Syndicate (UCLES), which is itself a department of the University of Cambridge.